



OKLAHOMA HORSE RACING COMMISSION AUDIT REPORT OF GAMING OPERATIONS WILL ROGERS DOWNS AND REMINGTON PARK

**Contract Audit** 

February 2021

Cindy Byrd, CPA
State Auditor & Inspector

OKLAHOMA HORSE RACING COMMISSION AUDIT REPORT OF GAMING OPERATIONS WILL ROGERS DOWNS AND REMINGTON PARK FEBRUARY 2021



### Cindy Byrd, CPA | State Auditor & Inspector

2300 N. Lincoln Blvd., Room 123, Oklahoma City, OK 73105 | 405.521.3495 | www.sai.ok.gov

March 10, 2021

### TO THE MEMBERS OF THE OKLAHOMA HORSE RACING COMMISSION

Transmitted herewith is the Audit Report of Gaming Operations for Will Rogers Downs and Remington Park for the month of February 2021. The report is the result of our monitoring and data accumulation in accordance with the State Auditor and Inspector's contract with the Oklahoma Horse Racing Commission (OHRC) and Title 3A of the Oklahoma Statutes for Gaming.

The goal of the State Auditor and Inspector is to promote accountability and fiscal integrity in state and local government. Maintaining our independence as we provide this service to the taxpayers of Oklahoma is of utmost importance.

We wish to take this opportunity to express our appreciation for the assistance and cooperation extended to our Office during our engagement.

Sincerely,

CINDY BYRD, CPA

OKLAHOMA STATE AUDITOR & INSPECTOR



### **TABLE OF CONTENTS**

	PAGE
STATE AUDITOR AND INSPECTOR LETTER	4
TOTAL GAMING REVENUE	5
COMPARISON OF PRIOR MONTH AND PRIOR YEAR	6
YEAR TO DATE GAMING TOTALS	7
WILL ROGERS DOWNS REVENUE	8
REMINGTON PARK REVENUE	9
PRIOR TWELVE MONTH GRAPH	10



### Cindy Byrd, CPA | State Auditor & Inspector

2300 N. Lincoln Blvd., Room 123, Oklahoma City, OK 73105 | 405.521.3495 | www.sai.ok.gov

### TO THE MEMBERS OF THE OKLAHOMA HORSE RACING COMMISSION

We performed an audit in accordance with the OHRC Gaming Contract and Title 3A of the Oklahoma Statutes for Gaming. The information presented in this report is derived from gaming data obtained from the gaming vendors and licensees located at Will Rogers Downs and Remington Park for the month of February 2021.

Because our procedures do not constitute an audit conducted in accordance with generally accepted auditing standards, we do not express such an opinion on the information. This report relates only to this information and does not extend to any financial statements of the racetracks or racinos.

In planning and performing these procedures, we considered the internal control structure of the gaming departments; however, our procedures were substantially less in scope than the procedures we would have applied if we had been engaged to express an opinion on the internal controls. Accordingly, we do not express an opinion on their internal control structure.

Sincerely,

CINDY BYRD, CPA

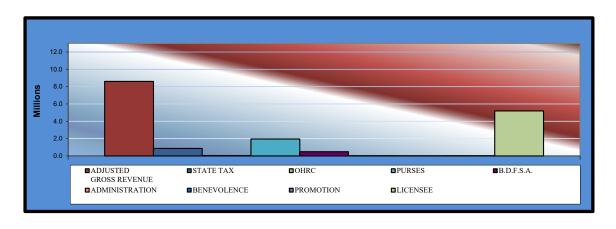
**OKLAHOMA STATE AUDITOR & INSPECTOR** 

March 10, 2021



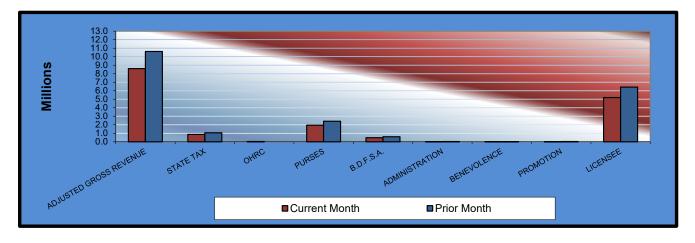
# Gaming at Oklahoma Horse Racing Tracks Will Rogers Downs and Remington Park Total Gaming Revenue February 2021

	<u>TOTAL</u>	WILL ROGERS DOWNS	REMINGTON PARK
Gaming Days This Month	53	25	28
Adjusted Gross Revenue	\$8,604,109.29	\$1,175,269.52	\$7,428,839.77
State Tax			
General Revenue Fund	103,249.31	14,103.23	89,146.08
Education Reform	757,161.62	103,423.72	653,737.90
Oklahoma Horse Racing Commission	43,020.54	5,876.34	37,144.20
Purse Fund			
<u>Purses</u>			
Thoroughbred	1,038,190.38	126,532.45	911,657.93
Quarterhorse	816,990.45	115,842.63	701,147.82
Paint & Appaloosa	98,511.99	12,871.40	85,640.59
Breeding Development Fund			
Special Account			
Thoroughbred	181,027.15	15,271.16	165,755.99
Quarterhorse	280,305.31	11,780.61	268,524.70
Paint & Appaloosa	23,409.76	1,308.96	22,100.80
<u>Administration</u>			
Thoroughbred	12,504.80	1,454.40	11,050.40
Quarterhorse	11,254.32	1,308.96	9,945.36
Paint & Appaloosa	1,250.48	145.44	1,105.04
<u>Benevolence</u>	0.050.40		
Thoroughbred	6,252.40	727.20	5,525.20
Quarterhorse	5,627.16	654.48	4,972.68
Paint & Appaloosa	625.24	72.72	552.52
<u>Promotions</u>	40 504 00	4 454 40	44.050.40
Thoroughbred	12,504.80	1,454.40	11,050.40
Quarterhorse	11,254.32	1,308.96	9,945.36
Paint & Appaloosa	1,250.48	145.44	1,105.04
Licensee	\$5,199,718.78	\$760,987.02	\$4,438,731.76



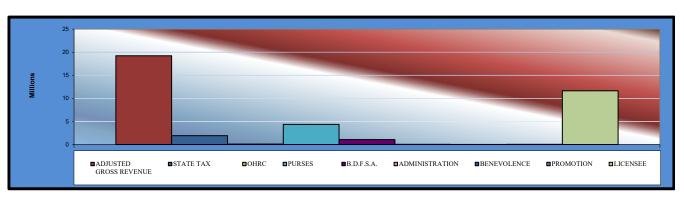
### Gaming at Oklahoma Horse Racing Tracks Will Rogers Downs and Remington Park Comparison of Prior Month and Prior Year February 2021

	TOTAL	PRIOR MONTH	%	February 2020	%
Gaming Days	<u>TOTAL</u> 53	62	<u>CHANGE</u> -14.52%	<u>2020</u> 58	<u>CHANGE</u> -8.62%
3 ,					
Adjusted Gross Revenue	\$8,604,109.29	\$10,619,662.74	-18.98%	\$12,175,703.19	-29.33%
State Tax					
General Revenue Fund	103,249.31	127,435.96	-18.98%	146,108.44	-29.33%
Education Reform	757,161.62	934,530.32	-18.98%	1,071,461.88	-29.33%
	, , ,	,		,- ,	
Oklahoma Horse Racing					
Commission	43,020.54	53,098.32	-18.98%	60,878.52	-29.33%
Purse Fund					
Purses					
Thoroughbred	1,038,190.38	1,279,035.16	-18.83%	1,434,573.91	-27.63%
Quarterhorse	816,990.45	1,009,029.30	-19.03%	1,157,268.25	-29.40%
Paint & Appaloosa	98,511.99	121,498.71	-18.92%	139,247.34	-29.25%
Breeding Development Fund					
Special Account					
Thoroughbred	181,027.15	221,975.25	-18.45%	284,091.22	-36.28%
Quarterhorse	280,305.31	341,880.07	-18.01%	389,530.37	-28.04%
Paint & Appaloosa	23,409.76	28,602.32	-18.15%	32,619.16	-28.23%
<u>Administration</u>					
Thoroughbred	12,504.80	15,394.98	-18.77%	17,627.34	-29.06%
Quarterhorse	11,254.32	13,855.48	-18.77%	15,864.61	-29.06%
Paint & Appaloosa	1,250.48	1,539.50	-18.77%	1,762.73	-29.06%
<u>Benevolence</u>					
Thoroughbred	6,252.40	7,697.49	-18.77%	8,813.67	-29.06%
Quarterhorse	5,627.16	6,927.74	-18.77%	7,932.30	-29.06%
Paint & Appaloosa	625.24	769.75	-18.77%	881.37	-29.06%
<u>Promotions</u>					
Thoroughbred	12,504.80	15,394.98	-18.77%	17,627.34	-29.06%
Quarterhorse	11,254.32	13,855.48	-18.77%	15,864.61	-29.06%
Paint & Appaloosa	1,250.48	1,539.50	-18.77%	1,762.73	-29.06%
Licensee	\$5,199,718.78	\$6,425,602.43	-19.08%	\$7,371,787.40	-29.46%



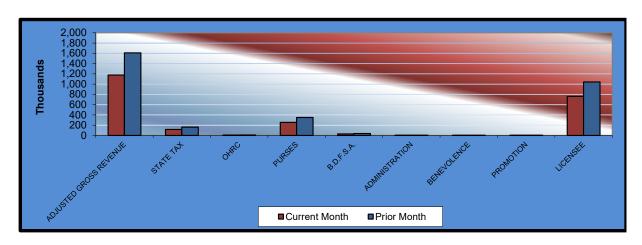
## Gaming at Oklahoma Horse Racing Tracks Will Rogers Downs and Remington Park Year to Date Gaming Totals Comparison February 2021

	WILL ROGERS	REMINGTON	2021	2020	%
Gaming Days This Year	<b>DOWNS</b> 56	<b>PARK</b> 59	<u>TOTAL</u> 115	<b>TOTAL</b> 120	-4.17%
Adjusted Gross Revenue	\$2,782,348.51	\$16,441,423.52	\$19,223,772.03	\$23,451,563.04	-18.03%
State Tax					
General Revenue Fund	33,388.18	197,297.09	230,685.27	281,418.76	-18.03%
Education Reform	244,846.67	1,446,845.27	1,691,691.94	2,063,737.55	-18.03%
Oklahoma Horse Racing Commission	13,911.74	82,207.12	96,118.86	117,257.82	-18.03%
Purse Fund					
<u>Purses</u>					
Thoroughbred	299,554.60	2,017,670.94	2,317,225.54	2,765,527.93	-16.21%
Quarterhorse	274,247.39	1,551,772.36	1,826,019.75	2,228,176.70	-18.05%
Paint & Appaloosa	30,471.92	189,538.78	220,010.70	268,318.23	-18.00%
Breeding Development Fund					
Special Account					
Thoroughbred	36,153.14	366,849.26	403,002.40	549,631.04	-26.68%
Quarterhorse	27,889.57	594,295.81	622,185.38	755,466.39	-17.64%
Paint & Appaloosa	3,098.84	48,913.24	52,012.08	63,197.67	-17.70%
<u>Administration</u>					
Thoroughbred	3,443.16	24,456.62	27,899.78	34,001.64	-17.95%
Quarterhorse	3,098.84	22,010.96	25,109.80	30,601.48	-17.95%
Paint & Appaloosa	344.32	2,445.66	2,789.98	3,400.16	-17.95%
Benevolence					
Thoroughbred	1,721.58	12,228.31	13,949.89	17,000.82	-17.95%
Quarterhorse	1,549.42	11,005.48	12,554.90	15,300.73	-17.95%
Paint & Appaloosa	172.16	1,222.83	1,394.99	1,700.08	-17.95%
<u>Promotions</u>					
Thoroughbred	3,443.16	24,456.62	27,899.78	34,001.64	-17.95%
Quarterhorse	3,098.84	22,010.96	25,109.80	30,601.48	-17.95%
Paint & Appaloosa	344.32	2,445.66	2,789.98	3,400.16	-17.95%
Licensee	\$1,801,570.66	\$9,823,750.55	\$11,625,321.21	\$14,188,822.76	-18.07%



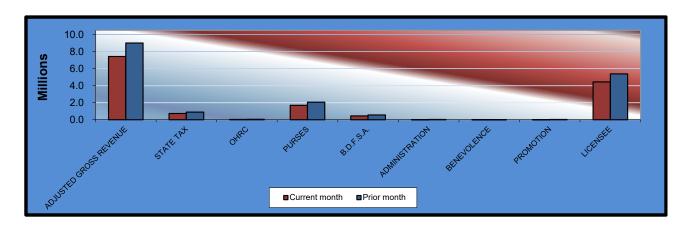
## Gaming at Oklahoma Horse Racing Tracks Will Rogers Downs and Remington Park Will Rogers Downs Revenue February 2021

Will Rogers Downs	CURRENT MONTH	PRIOR MONTH	% CHANGE	February 2020	% CHANGE
Gaming Days	25	31	-19.35%	<u>2020</u> 29	-13.79%
Adjusted Gross Revenue	\$1,175,269.52	\$1,607,078.99	-26.87%	\$1,936,095.05	-39.30%
State Tax					
General Revenue Fund	14,103.23	19,284.95	-26.87%	23,233.14	-39.30%
Education Reform	103,423.72	141,422.95	-26.87%	170,376.37	-39.30%
Oklahoma Horse Racing					
Commission	5,876.34	8,035.40	-26.87%	9,680.48	-39.30%
Purse Fund					
Purses					
Thoroughbred	126,532.45	173,022.15	-26.87%	208,444.83	-39.30%
Quarterhorse	115,842.63	158,404.76	-26.87%	190,834.83	-39.30%
Paint & Appaloosa	12,871.40	17,600.52	-26.87%	21,203.87	-39.30%
Breeding Development Fund					
Special Account					
Thoroughbred	15,271.16	20,881.98	-26.87%	25,157.13	-39.30%
Quarterhorse	11,780.61	16,108.96	-26.87%	19,406.93	-39.30%
Paint & Appaloosa	1,308.96	1,789.88	-26.87%	2,156.33	-39.30%
<u>Administration</u>					
Thoroughbred	1,454.40	1,988.76	-26.87%	2,395.92	-39.30%
Quarterhorse	1,308.96	1,789.88	-26.87%	2,156.33	-39.30%
Paint & Appaloosa	145.44	198.88	-26.87%	239.59	-39.30%
<u>Benevolence</u>					
Thoroughbred	727.20	994.38	-26.87%	1,197.96	-39.30%
Quarterhorse	654.48	894.94	-26.87%	1,078.16	-39.30%
Paint & Appaloosa	72.72	99.44	-26.87%	119.80	-39.30%
<u>Promotions</u>					
Thoroughbred	1,454.40	1,988.76	-26.87%	2,395.92	-39.30%
Quarterhorse	1,308.96	1,789.88	-26.87%	2,156.33	-39.30%
Paint & Appaloosa	145.44	198.88	-26.87%	239.59	-39.30%
Licensee	\$760,987.02	\$1,040,583.64	-26.87%	\$1,253,621.54	-39.30%



## Gaming at Oklahoma Horse Racing Tracks Will Rogers Downs and Remington Park Remington Park Revenue February 2021

Remington Park	CURRENT MONTH	PRIOR MONTH	% CHANGE	February 2020	% CHANGE
Gaming Days	28	31	-9.68%	29	-3.45%
Adjusted Gross Revenue	\$7,428,839.77	\$9,012,583.75	-17.57%	\$10,239,608.14	-27.45%
State Tax General Revenue Fund	89,146.08	108,151.01	-17.57%	122,875.30	-27.45%
Education Reform	653,737.90	793,107.37	-17.57% -17.57%	901,085.51	-27.45% -27.45%
Education Reform	055,757.90	193, 101.31	-17.5770	901,065.51	-27.4570
Oklahoma Horse Racing					
Commission	37,144.20	45,062.92	-17.57%	51,198.04	-27.45%
Purse Fund					
Purses					
Thoroughbred	911,657.93	1,106,013.01	-17.57%	1,226,129.08	-25.65%
Quarterhorse	701,147.82	850,624.54	-17.57%	966,433.42	-27.45%
Paint & Appaloosa	85,640.59	103,898.19	-17.57%	118,043.47	-27.45%
Breeding Development Fund					
Special Account					
Thoroughbred	165,755.99	201,093.27	-17.57%	258,934.09	-35.99%
Quarterhorse	268,524.70	325,771.11	-17.57%	370,123.44	-27.45%
Paint & Appaloosa	22,100.80	26,812.44	-17.57%	30,462.83	-27.45%
<u>Administration</u>					
Thoroughbred	11,050.40	13,406.22	-17.57%	15,231.42	-27.45%
Quarterhorse	9,945.36	12,065.60	-17.57%	13,708.28	-27.45%
Paint & Appaloosa	1,105.04	1,340.62	-17.57%	1,523.14	-27.45%
<u>Benevolence</u>					
Thoroughbred	5,525.20	6,703.11	-17.57%	7,615.71	-27.45%
Quarterhorse	4,972.68	6,032.80	-17.57%	6,854.14	-27.45%
Paint & Appaloosa	552.52	670.31	-17.57%	761.57	-27.45%
<u>Promotions</u>					
Thoroughbred	11,050.40	13,406.22	-17.57%	15,231.42	-27.45%
Quarterhorse	9,945.36	12,065.60	-17.57%	13,708.28	-27.45%
Paint & Appaloosa	1,105.04	1,340.62	-17.57%	1,523.14	-27.45%
Licensee	\$4,438,731.76	\$5,385,018.79	-17.57%	\$6,118,165.86	-27.45%



# Gaming at Oklahoma Horse Racing Tracks Will Rogers Downs and Remington Park Prior Twelve Month Graph February 2021

